SRI LANKA STANDARD 403: 2018 (ISO 2418: 2017) UDC 675.06: 620.113

SAMPLING LOCATION FOR CHEMICAL, PHYSICAL, MECHANICAL AND FASTNESS TEST OF LEATHER (Second Revision)

SRI LANKA STANDARDS INSTITUTION

Sri Lanka Standard SAMPLING LOCATION FOR CHEMICAL, PHYSICAL, MECHANICAL AND FASTNESS TEST OF LEATHER (Second Revision)

SLS 403: 2018 (ISO 2418: 2017)

Gr. E

Copyright Reserved SRI LANKA STANDARDS INSTITUTION 17, Victoria Place Elvitigala Mawatha Colombo - 08 Sri Lanka. Sri Lanka Standards are subject to periodical revision in order to accommodate the progress made by industry. Suggestions for improvement will be recorded and brought to the notice of the Committees to which the revisions are entrusted.

This Standard does not purport to include all the necessary provisions of a contract

© ISO 2017 - All right reserved. © SLSI 2018

All right reserved. Unless otherwise specified, no part of this publication may be reproduced or utilized in any form or by any means, electronic or mechanical, including photocopying and microfilm, without permission in writing from the SLSI.

Sri Lanka Standard SAMPLING LOCATION FOR CHEMICAL, PHYSICAL, MECHANICAL AND FASTNESS TEST OF LEATHER (Second Revision)

NATIONAL FOREWORD

This Sri Lanka Standard was approved by the Sectoral Committee on Leather and Leather products, and was authorized for adoption and publication as a Sri Lanka Standard by the Council of the Sri Lanka Standards Institution on 2018-11-16

This Sri Lanka Standard is the second revision of **SLS 403: 2011** Sampling location for chemical, physical, mechanical and fastness test of leather. This International Standard **ISO 2418: 2017** which specifies the sampling location of leather for chemical, physical, mechanical and fastness tests has been accepted for adoption as **SLS 403: 2018** considering the accuracy of the tests done for leather in all above categories.

This Sri Lanka Standard is identical with **ISO 2418**, Leather – Chemical, physical, mechanical and fastness tests - Sampling location, published by the International Organization for Standardization (ISO)

TERMINOLOGY AND CONVENTIONS

The text of the International Standard has been accepted as suitable for publication without deviation, as a Sri Lanka Standard. However certain terminology and conventions are not identical with those used in Sri Lanka Standards. Attention is therefore drawn to the following:

- a) Wherever the words "International Standard" appear referring to this standard they should be interpreted as "Sri Lanka Standard".
- b) Whenever page numbers are quoted, they are ISO page numbers.

CROSS REFERENCES

There are no normative references in this document

INTERNATIONAL STANDARD

AL ISO 2418 IULTCS/IUP 2

Third edition 2017-02

Leather — Chemical, physical and mechanical and fastness tests — Sampling location

Cuir — Essais chimiques, physiques, mécaniques et de solidité — Emplacement de l'échantillonnage



Reference numbers ISO 2418:2017(E) IULTCS/IUP 2:2017(E)



© ISO 2017, Published in Switzerland

All rights reserved. Unless otherwise specified, no part of this publication may be reproduced or utilized otherwise in any form or by any means, electronic or mechanical, including photocopying, or posting on the internet or an intranet, without prior written permission. Permission can be requested from either ISO at the address below or ISO's member body in the country of the requester.

ISO copyright office Ch. de Blandonnet 8 • CP 401 CH-1214 Vernier, Geneva, Switzerland Tel. +41 22 749 01 11 Fax +41 22 749 09 47 copyright@iso.org www.iso.org

Contents

Fore	word		iv
1	Scop	e	1
2	Norn	native references	
3	Tern	ns and definitions	
4	Location of laboratory samples		
	4.1 4.2 4.3 4.4	General4.1.1Segmentation of leather4.1.2Selection of samples4.1.3Sampling for physical and colour fastness testing4.1.4Sampling for chemical testing4.1.5Sampling where areas of tension existWhole hides, skins and sidesBends (butts)Shoulders	1 2 2 3 3 3 4 5
	4.4 4.5	Shoulders Bellies	
5	Stora	age of laboratory samples	7
6	Iden 6.1 6.2	tification of laboratory sample Marking of the direction of the backbone Marking	8 8 8
Bibli	ograph	ny	9

Foreword

ISO (the International Organization for Standardization) is a worldwide federation of national standards bodies (ISO member bodies). The work of preparing International Standards is normally carried out through ISO technical committees. Each member body interested in a subject for which a technical committee has been established has the right to be represented on that committee. International organizations, governmental and non-governmental, in liaison with ISO, also take part in the work. ISO collaborates closely with the International Electrotechnical Commission (IEC) on all matters of electrotechnical standardization.

The procedures used to develop this document and those intended for its further maintenance are described in the ISO/IEC Directives, Part 1. In particular the different approval criteria needed for the different types of ISO documents should be noted. This document was drafted in accordance with the editorial rules of the ISO/IEC Directives, Part 2 (see www.iso.org/directives).

Attention is drawn to the possibility that some of the elements of this document may be the subject of patent rights. ISO shall not be held responsible for identifying any or all such patent rights. Details of any patent rights identified during the development of the document will be in the Introduction and/or on the ISO list of patent declarations received (see www.iso.org/patents).

Any trade name used in this document is information given for the convenience of users and does not constitute an endorsement.

For an explanation on the meaning of ISO specific terms and expressions related to conformity assessment, as well as information about ISO's adherence to the World Trade Organization (WTO) principles in the Technical Barriers to Trade (TBT) see the following URL: <u>www.iso.org/iso/foreword.html</u>.

ISO 2418 was prepared by the Physical Test Commission of the International Union of Leather Technologists and Chemists Societies (IUP Commission, IULTCS), in collaboration with the European Committee for Standardization (CEN) Technical Committee CEN/TC 289, *Leather*, the secretariat of which is held by UNI, in accordance with the Agreement on technical cooperation between ISO and CEN (Vienna Agreement).

The Chemical and Fastness Test Commissions were consulted in the preparation of this standard. The locations of the samples are identical to those given in IUP 2 published in *J. Soc. Leather Trades Chemists* **42**, pp. 382-385, (1958) and IUC 2 published in *J. Soc. Leather Trades Chemists* **49**, pp. 6-8, (1965). IUP 2 was declared an official method in 1959 and IUC 2 in 1965. Updated versions were published in *J. Soc. Leather Tech. Chem.* **82**, p. 194, (1998) and further revisions were published in *J. Soc. Leather Tech. Chem.* **84**, p. 303, (2000) and reconfirmed as official methods in March 2001. The ISO Standard differs slightly in the text and includes tolerances for measurements but the locations of the samples are identical.

IULTCS, originally formed in 1897, is a world-wide organization of professional leather societies to further the advancement of leather science and technology. IULTCS has three Commissions, which are responsible for establishing international methods for the sampling and testing of leather. ISO recognizes IULTCS as an international standardizing body for the preparation of test methods for leather.

This third edition cancels and replaces the second edition (ISO 2418:2002), which has been technically revised with the following changes:

- <u>Clause 4</u> and the location of laboratory samples have been clarified;
- <u>Figure 1</u> to <u>Figure 5</u> have been re-drawn and re-labelled;
- <u>6.2</u> d) has also been added.

Leather — Chemical, physical and mechanical and fastness tests — Sampling location

1 Scope

This document specifies the location of a laboratory sample within a piece of leather and the method of labelling and marking the laboratory samples for future identification.

It is applicable to all types of leather derived from mammals irrespective of the tanning used.

It is not applicable to leathers derived from birds, fish, reptiles or furs.

2 Normative references

There are no normative references in this document.

3 Terms and definitions

For the purposes of this document, the terms and definitions given in the International Glossary of Leather Terms^[1] apply.

ISO and IEC maintain terminological databases for use in standardization at the following addresses:

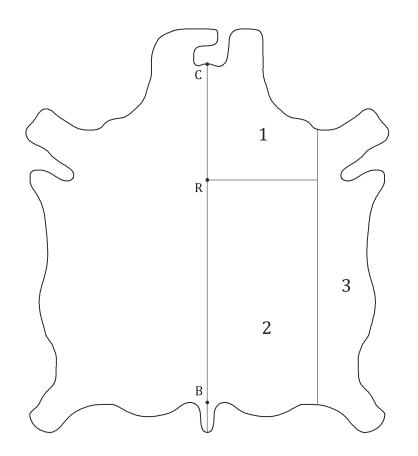
- IEC Electropedia: available at http://www.electropedia.org/
- ISO Online browsing platform: available at http://www.iso.org/obp

4 Location of laboratory samples

4.1 General

4.1.1 Segmentation of leather

For the purposes of this document, the following segmentation of leather is considered (see Figure 1): bend (or butt), shoulder and belly.



Key

- 1 shoulder
- 2 bend
- 3 belly
- B root of the tail (if visible)
- C top of the neck
- BC backbone
- R shoulder point where CR = BC/3

Figure 1 — Segmentation of a whole hide

4.1.2 Selection of samples

4.1.2.1 Areas selected for laboratory samples shall be free from all obvious defects such as scratches and flay cuts.

4.1.2.2 The sampling procedures described are designed to allow concurrent physical, colour fastness and chemical testing.

4.1.2.3 The results of analyses carried out on samples taken from different segments can vary significantly. For this reason, added to the impossibility to uniquely define segments size, sampling from whole hides and sides is to be preferred (see <u>4.2</u>).

4.1.3 Sampling for physical and colour fastness testing

4.1.3.1 For physical and colour fastness testing, take leather samples from the non-shaded areas specified in Figure 2 to Figure 5 as appropriate.

4.1.3.2 In arbitration analysis, only leather samples taken from the appropriate area of whole hides, skin or sides (see 4.2) shall be used as the test sample.

4.1.4 Sampling for chemical testing

4.1.4.1 For chemical testing, take leather samples from the shaded area specified in Figure 2 to Figure 5 as appropriate.

4.1.4.2 If the minimum mass required for chemical testing is not attained, sample from the corresponding area on the other side of the backbone. If this is impossible, take additional material from the area immediately adjacent to the sampling position.

4.1.4.3 Uncontaminated trimmings from physical test pieces may be used for chemical testing except in arbitration analysis.

4.1.4.4 In arbitration analysis, only leather samples taken from the appropriate shaded area of whole hides, skin or sides (see <u>4.2</u>) shall be used as the chemical test sample.

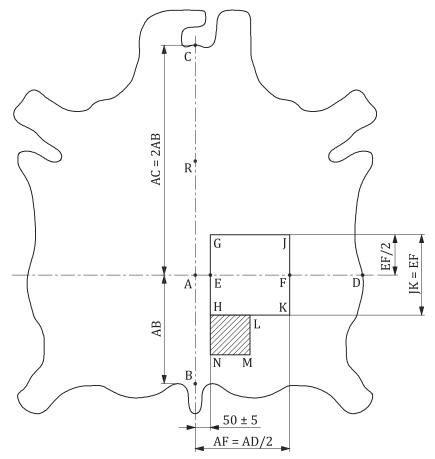
4.1.5 Sampling where areas of tension exist

If a hide is cut into half hides or segments and dried afterwards in a toggling drier or a drying process that creates tension in the leather at the edges, then the distance of the sampling areas from the edges of the leather shall be increased from 50 mm to at least 100 mm where possible.

4.2 Whole hides, skins and sides

Take the non-shaded square piece GJKH and/or the shaded square piece HLMN shown in Figure 2. In small skins, the distances EF and JK can be shorter than the length required for a single sample. When sampling small skins, modify the method of sampling using the minimum deviation from this procedure.

NOTE Sampling areas can be taken either on the right and/or left side of the hide.



Key

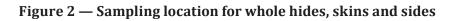
- B root of the tail
- C top of the neck
- BC backbone
- D at the edge of the hide
- AD line perpendicular to BC $\,$
- AB = BC/3, such that AC = 2AB

AE = (50 ± 5) mm (see also <u>4.1.5</u>) AF = FD JK = EF

GE = EH

HL = NM = HN = ML = HK/2

NOTE Lines GH, JK, HN and LM are parallel to BC.



4.3 Bends (butts)

Take the non-shaded square piece GJKH and/or the shaded square piece HLMN shown in Figure 3.

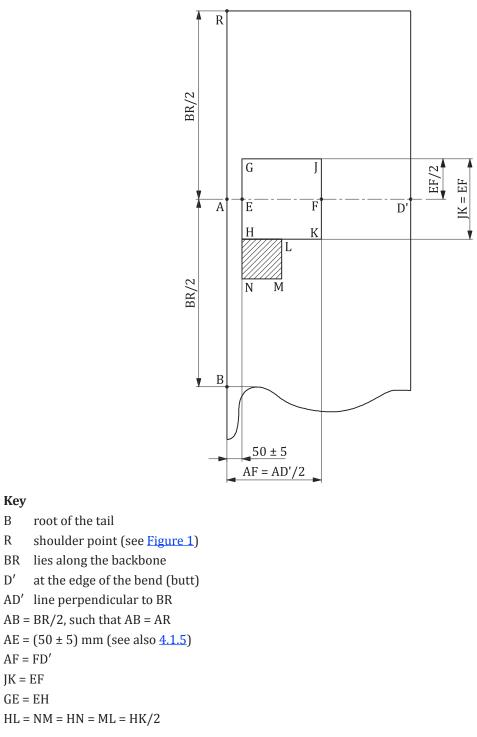




Figure 3 — Representation of a bend showing sampling location for bends (or butts)

Key В

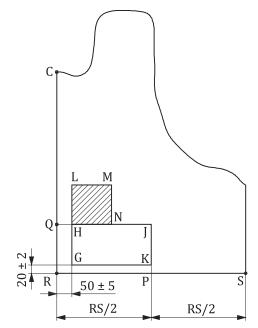
R

 D'

AF = FD'JK = EF GE = EH

4.4 Shoulders

Take the non-shaded rectangular piece GHJK and/or the shaded square piece HLMN shown in Figure 4.



Key

- C top of the neck
- R shoulder point (see Figure 1)
- CR lies along the backbone
- S at the edge of the shoulder
- $KP = (20 \pm 2) mm (see also 4.1.5)$
- HQ = (50 ± 5) mm (see also <u>4.1.5</u>)

```
RP = PS
```

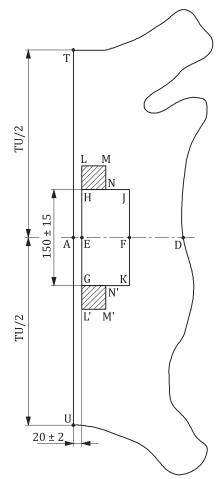
GH = JK = HL = LM = MN = GK/2

NOTE Lines RS, HJ, GK and LM are perpendicular to CR. Lines GL, KJ and NM are parallel to CR.

Figure 4 — Representation of a shoulder showing sampling location for shoulders

4.5 Bellies

Take the non-shaded rectangular piece GHJK and/or the shaded square pieces HLMN and GL'M'N' shown in Figure 5.



Кеу

T neck end of the belly U tail end of the belly D at the edge of the hide AD line perpendicular to TU TA = AU GE = EH = EF = GK = HJLH = NH = GN' = GL' = GH/4

GH = (150 ± 15) mm

 $AE = (20 \pm 2) \text{ mm} \text{ (see also } 4.1.5)$

Figure 5 — Representation of a belly showing sampling location for bellies

5 Storage of laboratory samples

Store laboratory samples in such a way as to avoid contamination and the effects of localized heating.

6 Identification of laboratory sample

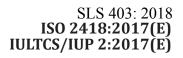
6.1 Marking of the direction of the backbone

Mark the direction of the backbone by an arrow pointing towards the head positioned along the edge of the sample nearest to the backbone.

6.2 Marking

Mark the laboratory sample with the following information:

- a) the reference number of the batch of leather;
- b) the date of sampling;
- c) the reference number of the sample (if any);
- d) the segment of the hide that the sample was taken from: bend (or butt), shoulder or belly;
- e) the number and the date of this document, i.e. ISO 2418:2017;
- f) any deviation from the sampling procedure specified in this document (see <u>4.2</u>).



Bibliography

[1] INTERNATIONAL COUNCIL OF TANNERS. International Glossary of Leather Terms¹⁾, 2nd edition

¹⁾ Issued by the International Council of Tanners in 1975 with the Addenda of 1978.

ICS 59.140.30 Price based on 9 pages

SLS CERTIFICATION MARK

The Sri Lanka Standards Institution is the owner of the registered certification mark shown below. Beneath the mark, the number of the Sri Lanka Standard relevant to the product is indicated. This mark may be used only by those who have obtained permits under the SLS certification marks scheme. The presence of this mark on or in relation to a product conveys the assurance that they have been produced to comply with the requirements of the relevant Sri Lanka Standard under a well designed system of quality control inspection and testing operated by the manufacturer and supervised by the SLSI which includes surveillance inspection of the factory, testing of both factory and market samples.

Further particulars of the terms and conditions of the permit may be obtained from the Sri Lanka Standards Institution, 17, Victoria Place, Elvitigala Mawatha, Colombo 08.



Printed at SLSI (Printing Unit)

SRI LANKA STANDARDS INSTITUTION

The Sri Lanka Standards Institution (SLSI) is the National Standards Organization of Sri Lanka established under the Sri Lanka Standards Institution Act No. 6 of 1984 which repealed and replaced the Bureau of Ceylon Standards Act No. 38 of 1964. The Institution functions under the Ministry of Science & Technology.

The principal objects of the Institution as set out in the Act are to prepare standards and promote their adoption, to provide facilities for examination and testing of products, to operate a Certification Marks Scheme, to certify the quality of products meant for local consumption or exports and to promote standardization and quality control by educational, consultancy and research activity.

The Institution is financed by Government grants, and by the income from the sale of its publications and other services offered for Industry and Business Sector. Financial and administrative control is vested in a Council appointed in accordance with the provisions of the Act.

The development and formulation of National Standards is carried out by Technical Experts and representatives of other interest groups, assisted by the permanent officers of the Institution. These Technical Committees are appointed under the purview of the Sectoral Committees which in turn are appointed by the Council. The Sectoral Committees give the final Technical approval for the Draft National Standards prior to the approval by the Council of the SLSI.

All members of the Technical and Sectoral Committees render their services in an honorary capacity. In this process the Institution endeavours to ensure adequate representation of all view points.

In the International field the Institution represents Sri Lanka in the International Organization for Standardization (ISO), and participates in such fields of standardization as are of special interest to Sri Lanka.

Printed at the Sri Lanka Standards Institution, 17, Victoria Place, Elvitigala Mawatha, Colombo 08.