SRI LANKA STANDARD 1082 : Part 4.1 : 2009 IEC 60264-4-1: 2009

SPECIFICATION FOR PACKAGING OF WINDING WIRES

PART 4.1 : METHODS OF TEST – DELIVERY SPOOLS MADE FROM THERMOPLASTIC MATERIAL

(First Revision)

Sri Lanka Standard SPECIFICATION FOR PACKAGING OF WINDING WIRES PART 4.1 : METHODS OF TEST – DELIVERY SPOOLS MADE FROM THERMOPLASTIC MATERIAL

(First Revision)

SLS 1082 : Part 4.1: 2009 IEC 60264-4-1: 2009

Gr. E

SRI LANKA STANDARDS INSTITUTION

Sri Lanka Standards are subject to periodical revision in order to accommodate the progress made by industry. Suggestions for improvement will be recorded and brought to the notice of the Committees to which the revisions are entrusted.

This standard does not purport to include all the necessary provisions of a contract.

© SLSI 2009

All rights reserved. Unless otherwise specified, no part of this publication may be reproduced or utilized in any form or by any means, electronic or mechanical, including photocopying and microfilm, without permission in writing from the SLSI.

IEC 60264-4-1: Edition 2.1: 2009

Sri Lanka Standard SPECIFICATION FOR PACKAGING OF WINDING WIRES PART 4-1: METHODS OF TEST-DELIVERY SPOOLS MADE FROM THERMOPLASTIC MATERIAL

(First Revision)

NATIONAL FOREWORD

This standard was approved by the Sectoral Committee on Electric Cables and Conductors and was authorized for adoption and publication as a Sri Lanka Standard by the Council of Sri Lanka Standards Institution on 2009-10-28.

This is the first revision of **SLS 1082 : Part 4.1 : 1995** and identical with **IEC 60264-4-1:** Packaging of winding wires, Part 4-1: Methods of test – Delivery spools made from thermoplastic material Edition 2.1 2009-06, published by the International Electrotechnical Commission (IEC).

Terminology and conventions

The text of the International Standard has been accepted as suitable for publication, without deviation, as a Sri Lanka Standard. However, certain terminology and conventions are not identical with those used in Sri Lanka Standards; attention is therefore drawn to the following:

- a) Wherever the words "International Standard" appear referring to this standard they should be interpreted as "Sri Lanka Standard".
- b) Wherever the page numbers are quoted they are the page numbers of IEC standard.
- c) The comma has been used as a decimal marker. In Sri Lanka Standards it is the current practices to use a full point on the base line as a decimal marker.



IEC 60264-4-1

Edition 2.1 2009-06

INTERNATIONAL STANDARD

NORME INTERNATIONALE

Packaging of winding wires -

Part 4-1: Methods of test - Delivery spools made from thermoplastic materials

Conditionnement des fils de bobinage – Partie 4-1: Méthodes d'essai – Bobines de livraison faites de matériau thermoplastique





THIS PUBLICATION IS COPYRIGHT PROTECTED

Copyright © 2009 IEC, Geneva, Switzerland

All rights reserved. Unless otherwise specified, no part of this publication may be reproduced or utilized in any form or by any means, electronic or mechanical, including photocopying and microfilm, without permission in writing from either IEC or IEC's member National Committee in the country of the requester.

If you have any questions about IEC copyright or have an enquiry about obtaining additional rights to this publication, please contact the address below or your local IEC member National Committee for further information.

Droits de reproduction réservés. Sauf indication contraire, aucune partie de cette publication ne peut être reproduite ni utilisée sous quelque forme que ce soit et par aucun procédé, électronique ou mécanique, y compris la photocopie et les microfilms, sans l'accord écrit de la CEI ou du Comité national de la CEI du pays du demandeur.

Si vous avez des questions sur le copyright de la CEI ou si vous désirez obtenir des droits supplémentaires sur cette publication, utilisez les coordonnées ci-après ou contactez le Comité national de la CEI de votre pays de résidence.

IEC Central Office 3, rue de Varembé CH-1211 Geneva 20 Switzerland Email: inmail@iec.ch

Web: www.iec.ch

About the IEC

The International Electrotechnical Commission (IEC) is the leading global organization that prepares and publishes International Standards for all electrical, electronic and related technologies.

About IEC publications

The technical content of IEC publications is kept under constant review by the IEC. Please make sure that you have the latest edition, a corrigenda or an amendment might have been published.

Catalogue of IEC publications: www.iec.ch/searchpub

The IEC on-line Catalogue enables you to search by a variety of criteria (reference number, text, technical committee,...). It also gives information on projects, withdrawn and replaced publications.

■ IEC Just Published: <u>www.iec.ch/online_news/justpub</u>

Stay up to date on all new IEC publications. Just Published details twice a month all new publications released. Available on-line and also by email.

Electropedia: www.electropedia.org

The world's leading online dictionary of electronic and electrical terms containing more than 20 000 terms and definitions in English and French, with equivalent terms in additional languages. Also known as the International Electrotechnical Vocabulary online.

Customer Service Centre: www.iec.ch/webstore/custserv

If you wish to give us your feedback on this publication or need further assistance, please visit the Customer Service Centre FAQ or contact us:

Email: csc@iec.ch Tel.: +41 22 919 02 11 Fax: +41 22 919 03 00

A propos de la CEI

La Commission Electrotechnique Internationale (CEI) est la première organisation mondiale qui élabore et publie des normes internationales pour tout ce qui a trait à l'électricité, à l'électronique et aux technologies apparentées.

A propos des publications CEI

Le contenu technique des publications de la CEI est constamment revu. Veuillez vous assurer que vous possédez l'édition la plus récente, un corrigendum ou amendement peut avoir été publié.

■ Catalogue des publications de la CEI: <u>www.iec.ch/searchpub/cur_fut-f.htm</u>

Le Catalogue en-ligne de la CEI vous permet d'effectuer des recherches en utilisant différents critères (numéro de référence, texte, comité d'études,...). Il donne aussi des informations sur les projets et les publications retirées ou remplacées.

Just Published CEI: www.iec.ch/online_news/justpub

Restez informé sur les nouvelles publications de la CEI. Just Published détaille deux fois par mois les nouvelles publications parues. Disponible en-ligne et aussi par email.

■ Electropedia: <u>www.electropedia.org</u>

Le premier dictionnaire en ligne au monde de termes électroniques et électriques. Il contient plus de 20 000 termes et définitions en anglais et en français, ainsi que les termes équivalents dans les langues additionnelles. Egalement appelé Vocabulaire Electrotechnique International en ligne.

Service Clients: www.iec.ch/webstore/custserv/custserv_entry-f.htm

Si vous désirez nous donner des commentaires sur cette publication ou si vous avez des questions, visitez le FAQ du Service clients ou contactez-nous:

Email: csc@iec.ch Tél.: +41 22 919 02 11 Fax: +41 22 919 03 00



IEC 60264-4-1

Edition 2.1 2009-06

INTERNATIONAL STANDARD

NORME INTERNATIONALE

Packaging of winding wires -

Part 4-1: Methods of test - Delivery spools made from thermoplastic materials

Conditionnement des fils de bobinage -

Partie 4-1: Méthodes d'essai – Bobines de livraison faites de matériau thermoplastique

INTERNATIONAL ELECTROTECHNICAL COMMISSION

COMMISSION ELECTROTECHNIQUE INTERNATIONALE

PRICE CODE CODE PRIX

ICS 55.060; 29.060.10 ISBN 2-8318-1043-7

60264-4-1 © IEC:1997+A1:2009

INTERNATIONAL ELECTROTECHNICAL COMMISSION

PACKAGING OF WINDING WIRES -

Part 4-1: Methods of test – Delivery spools made from thermoplastic materials

FOREWORD

- 1) The International Electrotechnical Commission (IEC) is a worldwide organization for standardization comprising all national electrotechnical committees (IEC National Committees). The object of IEC is to promote international co-operation on all questions concerning standardization in the electrical and electronic fields. To this end and in addition to other activities, IEC publishes International Standards, Technical Specifications, Technical Reports, Publicy Available Specifications (PAS) and Guides (hereafter referred to as "IEC Publication(s)"). Their preparation is entrusted to technical committees; any IEC National Committee interested in the subject dealt with may participate in this preparatory work. International, governmental and non-governmental organizations liaising with the IEC also participate in this preparation. IEC collaborates closely with the International Organization for Standardization (ISO) in accordance with conditions determined by agreement between the two organizations.
- 2) The formal decisions or agreements of IEC on technical matters express, as nearly as possible, an international consensus of opinion on the relevant subjects since each technical committee has representation from all interested IEC National Committees.
- 3) IEC Publications have the form of recommendations for international use and are accepted by IEC National Committees in that sense. While all reasonable efforts are made to ensure that the technical content of IEC Publications is accurate, IEC cannot be held responsible for the way in which they are used or for any misinterpretation by any end user.
- 4) In order to promote international uniformity, IEC National Committees undertake to apply IEC Publications transparently to the maximum extent possible in their national and regional publications. Any divergence between any IEC Publication and the corresponding national or regional publication shall be clearly indicated in the latter.
- 5) IEC provides no marking procedure to indicate its approval and cannot be rendered responsible for any equipment declared to be in conformity with an IEC Publication.
- 6) All users should ensure that they have the latest edition of this publication.
- 7) No liability shall attach to IEC or its directors, employees, servants or agents including individual experts and members of its technical committees and IEC National Committees for any personal injury, property damage or other damage of any nature whatsoever, whether direct or indirect, or for costs (including legal fees) and expenses arising out of the publication, use of, or reliance upon, this IEC Publication or any other IEC Publications.
- 8) Attention is drawn to the Normative references cited in this publication. Use of the referenced publications is indispensable for the correct application of this publication.
- 9) Attention is drawn to the possibility that some of the elements of this IEC Publication may be the subject of patent rights. IEC shall not be held responsible for identifying any or all such patent rights.

International Standard IEC 60264-4-1 has been prepared by IEC technical committee 55: Winding wires.

This consolidated version of IEC 60264-4-1 consists of the second edition (1997) [documents 55/617+617A/FDIS and 55/643/RVD] and its amendment 1 (2009) [documents 55/1100/FDIS and 55/1135/RVD].

The technical content is therefore identical to the base edition and its amendment and has been prepared for user convenience.

It bears the edition number 2.1.

A vertical line in the margin shows where the base publication has been modified by amendment 1.

60264-4-1 © IEC:1997+A1:2009

- 3 -

The committee has decided that the contents of the base publication and its amendments will remain unchanged until the maintenance result date indicated on the IEC web site under "http://webstore.iec.ch" in the data related to the specific publication. At this date, the publication will be

- · reconfirmed,
- withdrawn,
- replaced by a revised edition, or
- amended.

- 4 - 60264-4-1 © IEC:1997+A1:2009

INTRODUCTION

This part of IEC 60264 is one of a series which deals with insulated wires used for windings in electrical equipment. The series has three groups describing:

- 1) Winding wires Test methods (IEC 60851);
- 2) Specifications for particular types of winding wires (IEC 60317);
- 3) Packaging of winding wires (IEC 60264).

PACKAGING OF WINDING WIRES -

Part 4-1: Methods of test – Delivery spools made from thermoplastic materials

1 Scope

This part of IEC 60264 defines methods of test for delivery spools for winding wires made from thermoplastic materials in order to determine conformity with the established performance requirements for their properties.

2 General notes on methods of test

Unless otherwise specified, all tests shall be carried out within a temperature range from 15 $^{\circ}$ C to 35 $^{\circ}$ C and a relative humidity from 45 $^{\circ}$ K to 75 $^{\circ}$ K.

In case of dispute, the spools shall be preconditioned at a temperature of (23 ± 2) °C for 24 h.

3 Spool irregularities

The surface and construction shall be visually inspected.

4 Spool marking

The spool marking shall be visually inspected.

5 Mass

The mass of the spool shall be measured by an apparatus capable of determining the mass with the accuracy required in the relevant specification.

6 Spool dimensions

The spool dimensions shall be checked using standard measuring instruments.

7 True running deviation

The true running deviation of the inside faces of the flanges and of the surface of the barrel shall be determined with a measuring device as shown in Figure 1.

8 High temperature test

The spool shall be conditioned for a period of 4 h in an oven with forced air circulation at a temperature specified in the relevant specification.

The spool shall be allowed to cool to room temperature before the dimensional checks, as specified in clause 6, and the true running deviation checks in clause 7 are carried out.

9 Impact test on flanges

9.1 At normal ambient conditions

After conditioning the spool for a minimum of 24 h at a temperature of (20 ± 5) °C the spool shall be tested in the apparatus as shown in Figure 2.

For practical reasons the hammer shall be dropped on the flanges as indicated in either Figure 3a (cylindrical barrelled spool) or Figure 3b (taper barrelled spool) or Figure 3c (cylindrical barrelled spool with conical flanges). The hammer shall be a solid cylinder with a minimum diameter of 40 mm. The surface that strikes the flange shall be flat and smooth.

9.2 At low temperature

The spool shall be conditioned for a period of 24 h at a temperature specified in the relevant specification. Following conditioning, the spool shall be tested within 10 min in the apparatus as shown in Figure 2.

10 Deformation under load

The spool shall be subjected to a deformation test in the "as received" condition which shall be carried out at a temperature of (20 ± 5) °C, using a suitably equipped tensile machine. The spool flanges shall be clamped with the test jigs as shown in Figure 4. The half disks in each jig shall be in contact with the surface of the two sides of each flange. The clearance between the disk and the barrel, when using Figure 4a, shall be $(1,5 \pm 0,5)$ mm.

When using Figure 4b, the clearance between the disk and the barrel shall be $(0.5^{+0.5}_{-0})$ mm.

When using Figure 4c for cylindrical or tapered barrelled spools with one conical flange, the clearance between the disk and the barrel for the flat flange shall be $(1.5^{+0.5}_{-0.5})$ mm and for the conical flange $(0.5^{+0.5}_{-0})$ mm.

The edges of the disks shall not be sharp. The deformation test shall be carried out with an initial elongation speed from 10 mm/min to 15 mm/min up to the specified load.

After the specified load is reached, the spool shall remain under load for 30 min.

When using Figure 4a, the distance between the half disks along the barrel of the spool shall then be measured.

When using Figure 4b or 4c, the spool shall be unloaded, and measured after 60 min.

11 Flexibility test on flanges

11.1 Spools with flat flanges

The test shall be carried out according to Clause 10, except that the half disks are shown in Figure 5.

The inside diameter of the half disks shall be (94 ± 0.2) % of the diameter of the flanges.

After the specified load is reached the spool shall remain under load for 30 min. The distance between the flanges at the inside diameter of the half disks of the stressed spool shall then be measured.

Sixty minutes after removing the load, the distance between the flanges shall be measured again at the same place as before.

11.2 Spools with conical flanges

Every single conical flange shall be tested. The flange shall be placed between the two fixing parts as shown in Figure 6.

The size "a" of the fixing parts shall be 0,3 times the flange diameter, and the size "r" of the fixing parts shall be twice the diameter of the flange. The flange shall be compressed together at a rate of 50 mm/min.

The forces necessary to get a reduction of the flange diameter of 4 %, 8 % and 14 % shall be measured.

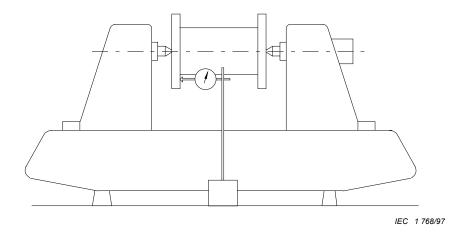


Figure 1 – Measuring device for true running deviations

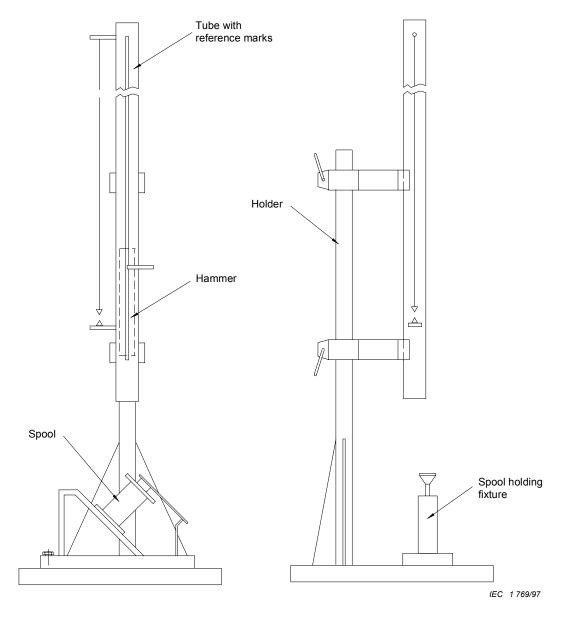


Figure 2 – Flange impact test apparatus

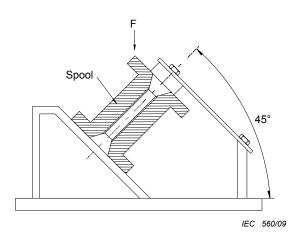


Figure 3a - Cylindrical barrelled spool

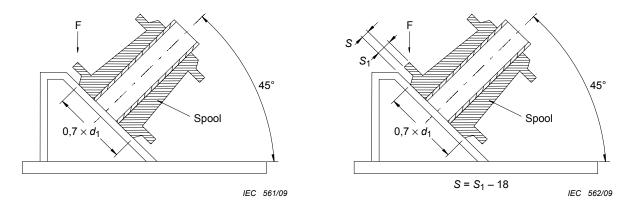


Figure 3b - Tapered barrelled spool

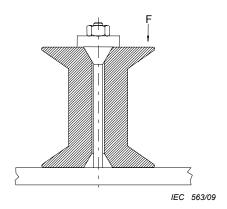


Figure 3c - Cylindrical barrelled spool with conical flanges

Figure 3 – Spool holding fixture (detail of Figure 2)

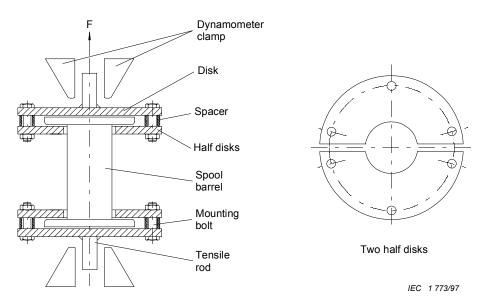


Figure 4a - Cylindrical barrelled spool

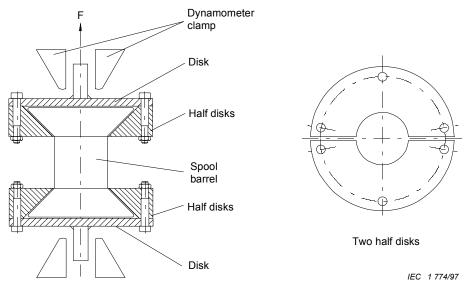


Figure 4b - Cylindrical barrelled spool with conical flanges

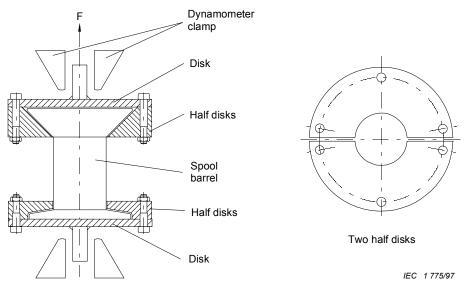


Figure 4c - Cylindrical barrelled spool with one conical flange

Figure 4 – Tensile testing jig for deformation test

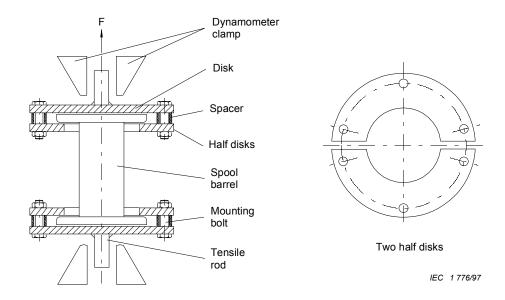


Figure 5 – Tensile testing jig for flexibility test (flat flanges)

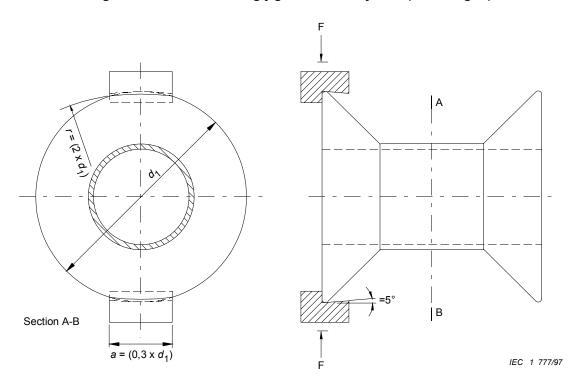


Figure 6 – Crushing testing jig for flexibility test (conical flanges)

INTERNATIONAL ELECTROTECHNICAL COMMISSION

3, rue de Varembé PO Box 131 CH-1211 Geneva 20 Switzerland

Tel: + 41 22 919 02 11 Fax: + 41 22 919 03 00 info@iec.ch www.iec.ch

SLS CERTIFICATION MARK

The Sri Lanka Standards Institution is the owner of the registered certification mark shown below. Beneath the mark, the number of the Sri Lanka Standard relevant to the product is indicated. This mark may be used only by those who have obtained permits under the SLS certification marks scheme. The presence of this mark on or in relation to a product conveys the assurance that they have been produced to comply with the requirements of the relevant Sri Lanka Standard under a well designed system of quality control inspection and testing operated by the manufacturer and supervised by the SLSI which includes surveillance inspection of the factory, testing of both factory and market samples.

Further particulars of the terms and conditions of the permit may be obtained from the Sri Lanka Standards Institution, 17, Victoria Place, Elvitigala watha, Colombo 08.



SRI LANKA STANDARDS INSTITUTION

The Sri Lanka Standards Institution (SLSI) is the National Standards Organization of Sri Lanka established under the Sri Lanka Standards Institution Act No. 6 of 1984 which repealed and replaced the Bureau of Ceylon Standards Act No. 38 of 1964. The Institution functions under the Ministry of Science & Technology.

The principal objects of the Institution as set out in the Act are to prepare standards and promote their adoption, to provide facilities for examination and testing of products, to operate a Certification Marks Scheme, to certify the quality of products meant for local consumption or exports and to promote standardization and quality control by educational, consultancy and research activity.

The Institution is financed by Government grants, and by the income from the sale of its publications and other services offered for Industry and Business Sector. Financial and administrative control is vested in a Council appointed in accordance with the provisions of the Act.

The development and formulation of National Standards is carried out by Technical Experts and representatives of other interest groups, assisted by the permanent officers of the Institution. These Technical Committees are appointed under the purview of the Sectoral Committees which in turn are appointed by the Council. The Sectoral Committees give the final Technical approval for the Draft National Standards prior to the approval by the Council of the SLSI.

All members of the Technical and Sectoral Committees render their services in an honorary capacity. In this process the Institution endeavours to ensure adequate representation of all view points.

In the International field the Institution represents Sri Lanka in the International Organization for Standardization (ISO), and participates in such fields of standardization as are of special interest to Sri Lanka.

Printed at the Sri Lanka Standards Institution, 17, Victoria Place, Elvitigala Mawatha, Colombo 08.