SRI LANKA STANDARD 128 : 2002 UDC 621.642.14:669.14:669.586

SPECIFICATION FOR GALVANIZED STEEL BUCKETS (FIRST REVISION)

SRI LANKA STANDARDS INSTITUTION

SRI LANKA STANDARD SPECIFICATION FOR GALVANIZED STEEL BUCKETS (FIRST REVISION)

SLS 128: 2002

Gr. 7

SRI LANKA STANDARDS INSTITUTION
No. 17 Victoria Place
Elvitigala Mawatha
Colombo 08
SRI LANKA

Sri Lanka Standards are subject to periodical revision in order to accommodate the progress made by industry. Suggestions for improvement will be recorded and brought to the notice of the Committees to which the revisions are entrusted.

This standard does not purport to include all the necessary provisions of a contract.

© SLSI 2002

All rights reserved. Unless otherwise specified, no part of this publication may be reproduced or utilized in any form or by any means, electronic or mechanical, including photocopying and microfilm, without permission in writing from the SLSI.

SRI LANKA STANDARD SPECIFICATION FOR GALVANIZED STEEL BUCKETS (FIRST REVISION)

FOREWORD

This standard was approved by the Sectoral Committee Materials, Mechanical Systems and Manufacturing Engineering (SC/01), and authorised for adoption and publication as a Sri Lanka Standard by the Council of the Sri Lanka Standards institution 2002-08-08

This is the first revision of CS 128: 1972 Specification for Galvanized Iron Buckets (hot dipped). This standard specifies requirements for materials, dimensions, construction, performance and marking for galvanized steel buckets.

In this revision dimensions are given only for one type (shape) of bucket. The Appendix A-1 and Appendix A-2 of the old version have not been incorporated, as they are only conversion tables.

Guidelines for the determination of compliance of a lot with the requirements of this standard, based on statistical sampling and inspection given in Appendix A is reviewed and updated.

For the purpose of deciding whether a particular requirement of this standard is complied with the final value, observed or calculated, expressing the result of a test or an analysis, shall be rounded off in accordance with CS 102. The number of significant places retained in the rounded off value shall be the same as that of the specified value in this standard.

The Sri Lanka Standards Institution gratefully acknowledges the use of the following standards, in the preparation of this standard.

IS 726: 1982 Specification for galvanized steel buckets for general use.

CSK 93: 1967 Zinc coated steel buckets.

1 SCOPE

This standard specifies the requirements for materials, dimensions, manufacture, workmanship and performance of hot-dipped galvanized steel buckets for general use.

2 REFERENCES

CS	93	Method for simple bend testing of steel sheet and strip
CS	102	Presentation of numerical values
CS	121	Methods of testing mass, thickness and uniformity of coating on hot
		Dipped galvanised articles
CS	139	Mild steel wire for general engineering purposes
SLS	428	Random sampling methods
SLS	482	Code of practice for hot-dipped galvanising of iron and steel
SLS	1006	Steel for structural and general engineering purposes
		Part 1: Structural steels

3 TYPE

The buckets shall be of two types, namely, "Light duty" and "Heavy duty"

4 DEFINITIONS

For the purpose of this standard the following definitions shall apply:

- 4.1 **nominal capacity** . The nominal capacity is the volume of liquid in litres it holds when full.
- 4.2 **nominal size**: The nominal size of a bucket is denoted by its internal diameter in millimetres at the top

5 REQUIREMENTS

5.1 Materials

5.1.1 *Mild steel sheet*

Mild steel sheet used for the body, bottom; bottom ring and ear shall be of cold-rolled (annealed) or hot-rolled, free from cracks, pitting, blisters, laminations, twists, scales and other surface defects. Sheet shall withstand the bend test given in **5.1.1.1**.

- **5.1.1.1** The test pieces shall not show any signs of fracture when bent cold through 180° , either by pressure or by blows until the internal radius is equal to thickness of the sheet, when tested in accordance with **CS 93**.
- **5.1.1.2** The thickness of the mild steel sheet used for different parts of the bucket shall be as given in Table 1.

TABLE 1 – Minimum thickness of steel sheet

Dimensions in millimetres

Part of the	Light duty		Heavy duty		
bucket					
	For nominal sizes	For nominal	For nominal	For nominal	
	up to and including	sizes 275 mm	sizes up to	sizes 275 mm	
	250 mm	and above	and including	and above	
			250 mm		
(1)	(2)	(3)	(4)	(5)	
Body	0.45	0.50	0.63	0.63	
Bottom	0.45	0.50	1.00	1.00	
Bottom ring	0.45	0.50	1.60	1.60	
Ear	2.00	2.65	2.50	3.15	

5.1.2 Mild steel rods and wire

Mild steel rods used in the manufacture of handle shall conform to SLS 1006: Part 1

For sizes of buckets up to and including 250 mm, steel rods of diameter 8 mm shall be used.

For sizes of buckets 275 mm and above, mild steel rods of diameter 10 mm shall be used.

Mild steel beading wire used for stiffening the top rim shall be of diameter 2.50 mm for buckets of sizes up to 250 mm and 3.15 mm for buckets of sizes 275 mm and above. Mild steel wire shall conform to **CS 139**.

5.2 Dimensions

The shape of the bucket is as shown in Figure 1. the dimensions of the buckets shall be as given in Table 2.

TABLE 2 - Essential dimensions and nominal capacities of galvanized steel buckets (see Fig 1)

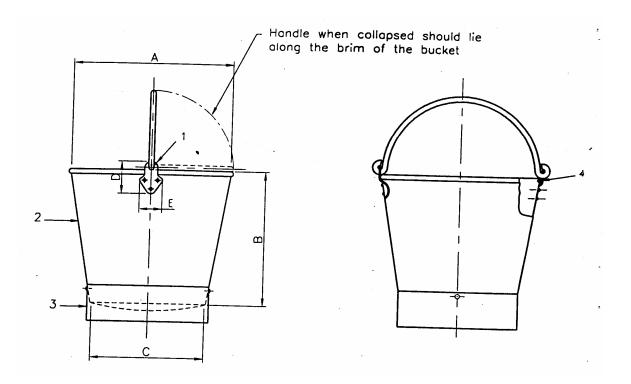
Nominal size		Body		ea	Nominal * capacity	
	Diameter at top (A)	Depth (B)	Diameter at Bottom (C)	Height (D)	Width (E)	
mm	mm	mm	mm	mm	mm	1
(1)	(2)	(3)	(4)	(5)	(6)	(7)
175	175+5	150+5	125+5	55+3	35+3	2.7
200	200+5	175+5	135+5	55+3	35+3	4.0
225	225+5	200+5	150+5	55+3	35+3	5.5
250	250+5	225+5	170+5	55+3	35+3	8.0
275	275+5	250+5	190+5	63+3	40+3	11.0
300	300+5	275+5	210+5	63+3	40+3	14.0
325	325+4	300+5	230+5	63+3	40+3	18.0
350	350+5	325+5	250+5	63+3	40+3	23.0

-

^{*} The capacity shall be calculated when the bucket is full up to the brim

5.3 Construction

5.3.1 For light duty and heavy duty buckets, the constructional requirements given in **5.3.1.1** to **5.3.1.4** shall apply:



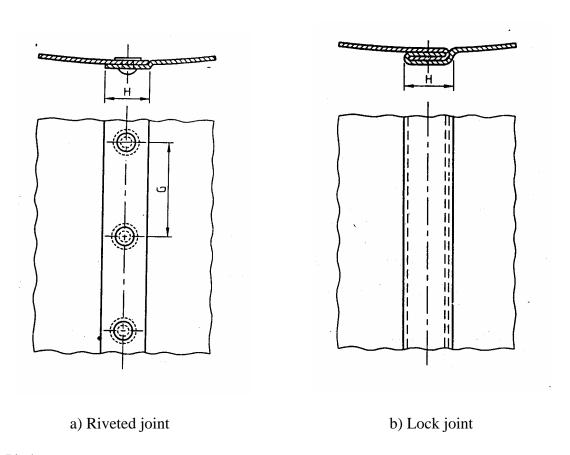
- 1 Ear
- 2 Body
- 3 Bottom ring
- 4 Beading wire

FIGURE 1 – Typical galvanized bucket

5.3.1.1 Body

- a) The two halves of the body shall be joined together either by riveting or by a lock joints as shown in Figure 2 (a) and or 2 (b) or by but welding or seam welding. For buckets of sizes 225 mm and above, the width of the seam lock shall be not less than 12 mm and for all other sizes it shall be not less than
 - 8 mm. The brim of the bucket shall be formed by completely enclosing the bead wire at the top edge of the body.
- b) In case of light duty buckets the two halves of the body may be joined together

either as described in **5.3.1.1** (a) or by or by means of flat head rivets as shown in **Figure 2** (a) with the flat head on the inside and with a maximum pitch of 255 mm (G of **Figure 2**). When riveted the length of the overlap (H of **Figure 2**) shall be not less than 10 mm for buckets of sizes 225 mm and below, and it shall be not less than 12 mm for all the other sizes.



G-Pitch

H – Length of overlap

FIGURE 2 – Joints for the bottom to body and ring to body

5.3.1.2 Bottom

The bottom shall be dished and shall be joined to the body either by a lock joint, as shown in **Figure 3** or lap welding or seaming.

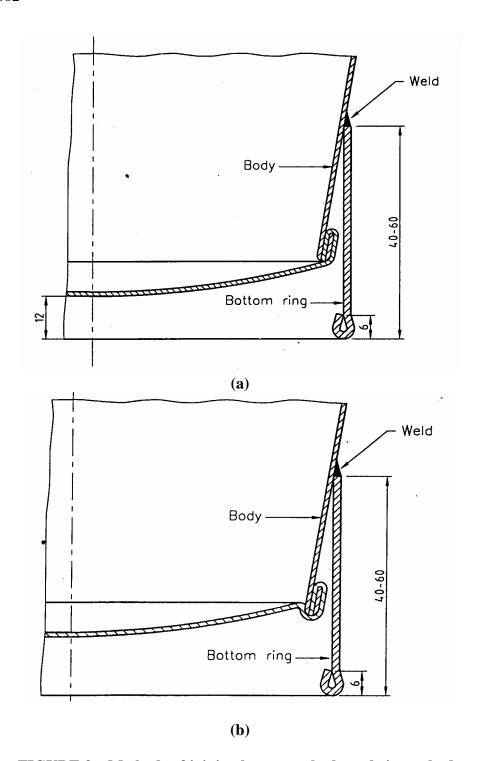


FIGURE 3 – Methods of joining bottom to body and ring to body

5.3.1.3 Ears and handles

The ears shall be punched to receive the handle and it shall be fitted to the body by riveting as shown in Figure 4. The ears shall be fitted to the body at the joints of the body by means of flat head rivets, with the flat head on the inside

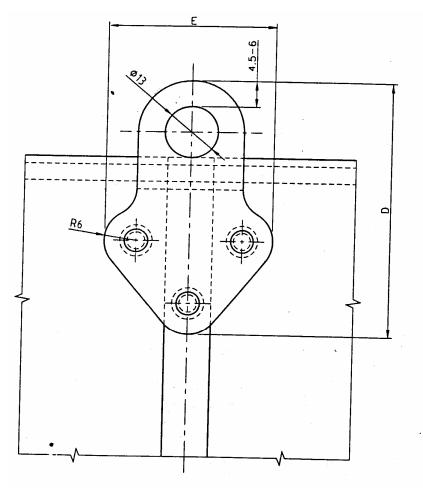


FIGURE 4 - Details of ear

5.3.1.4 Bottom ring

- a) The bottom ring shall be made in one piece either by welding or riveting together with atleast two rivets with a minimum lap of 25 mm to from a continuous band. The lower edge of the bottom ring shall be folded inside so that the width of the inside fold shall be not less than 6 mm. The bottom ring shall be joined to the body welding as shown in Figure 3.
- b) In the case of light duty buckets the bottom ring may be joined to the body either as described in **5.3.1.4** (a) or by means of two to four flat head rivets equally spaced apart with the flat head on the inside using and ordinary lap joint. (two plates at the joint should be perfectly overlapped, without any clearance in between)

5.3.2 Finish

5.3.2.1 Each bucket and handle after fabrication and assembly shall be completely covered by hot dipped galvanized coating in accordance with SLS **482**. The galvanized coating shall be free

from blisters, grittiness, stains, and bare spots. The galvanizing shall withstand four immersions of one minute duration when tested in accordance with CS 121.

5.3.2.2 All exposed sharp edges formed during manufacture or galvanizing liable to cause injury to persons shall be removed.

5.3.3 Galvanized coating

The coating of zinc on any part shall not be less than 300 g/m² (single surface)

5.4 Performance

5.4.1 *Leak test 1*

The buckets shall not show any sign of leakage during a period of 15 minutes when it is full of water.

5.4.2 Leak test 2

The dry empty bucket shall be pressed down vertically in a tank of water with the top facing upwards and until it is about 6 mm above the water level. If water enters the bucket it shall be considered to have failed the test.

A similar test shall be carryout with the top facing downwards till the bottom is completely immersed in water. If any entrapped air escapes as bubbles through the water, the bucket shall be considered to have failed the test.

6 MARKING

Each bucket shall be legibly marked (labelled or embossed) on its side with the following:

- a) Name of the manufacturer or trade mark;
- b) Nominal size of the bucket;
- c) Type of the bucket; and
- d) Batch number.

NOTES

- 1. In case or embossing it shall be done before it is hot dip galvanised. Additional markings shall not be stamped or embossed on the buckets after galvanising.
- 2. Attention is drawn to the certification marking facilities offered by the Sri Lanka Standards Institution. See the inside back cover of this standard.

APPENDIX A COMPLIANCE OF A LOT

This sampling scheme shall be applied where compliance of a lot to the requirements of this standard is to be assessed based on statistical sampling and inspection.

Where compliance with this standard is to be assured based on manufacture's control system coupled with type testing and check tests or any other procedure, appropriate, scheme of sampling and inspection should adopted.

A.1 Lot

In any consignment all the buckets of same quality and size belonging to one batch of manufacture or supply shall constitute a lot.

A.2 Scale of sampling

- **A.2.1** Samples shall be tested from each lot for ascertaining conformity of material to the requirements of this specification.
- **A.2.2** The number of buckets to be selected from a lot shall be in accordance with column 1 and column 2 of Table 3.

TABLE 3 - Scale of sampling

No of buckets in the lot	No. of buckets to be selected	Size of Sub group	Acceptance number	Acceptance number for sub group
(1)	(2)	(3)	(4)	(5)
Up to 25	5	2	0	0
26 to 90	10	3	1	0
91 to 150	15	3	1	0
151 to 500	25	4	2	0
501 to 1200	35	5	3	0
1201 to 3200	35	5	5	0
3201 and above	100	8	8	1

A.2.3 The buckets shall be selected at random. In order to ensure randomness of selection random number tables as given in SLS **428** shall be used.

A.3 Number of tests

- **A.3.1** All buckets selected as in **A.2.2** shall be inspected for marking requirements (6) and finish (5.3.2)
- **A.3.2** All buckets selected as in **A2.2** shall be examined for dimensional requirements (5.2) and performance (5.4).
- **A.3.3** A sub sample of size as given in column 3 of Table 3 shall be drawn from the buckets selected as **A.2.2** and each bucket so selected shall be tested for sheet thickness (5.1.1.2) and galvanized coating (5.3.3).

A.4 Criteria for conformity

A lot shall be declared as conforming to the requirements of this specification if the following conditions are satisfied.

- **A.4.1** Each bucket inspected as in **A.3.1** satisfies the relevant requirements.
- **A.4.2** The number of buckets not conforming to the relevant requirements when examined separately as in **A.3.2** is less than or equal to the corresponding acceptances number given in Column 4 of Table 3.
- **A.4.3** The number of buckets not conforming to the relevant requirements when examine separately as in **A.3.3** is less than or equal to the corresponding acceptance number given in column **5** of Table 3.

SRI LANKA STANDARDS INSTITUTION

The Sri Lanka Standards Institution (SLSI) is the National Standards Organization of Sri Lanka established under the Sri Lanka Standards Institution Act No. 6 of 1984 which repealed and replaced the Bureau of Ceylon Standards Act No. 38 of 1964. The Institution functions under the Ministry of Science & Technology.

The principal objects of the Institution as set out in the Act are to prepare standards and promote their adoption, to provide facilities for examination and testing of products, to operate a Certification Marks Scheme, to certify the quality of products meant for local consumption or exports and to promote standardization and quality control by educational, consultancy and research activity.

The Institution is financed by Government grants, and by the income from the sale of its publications and other services offered for Industry and Business Sector. Financial and administrative control is vested in a Council appointed in accordance with the provisions of the Act.

The development and formulation of National Standards is carried out by Technical Experts and representatives of other interest groups, assisted by the permanent officers of the Institution. These Technical Committees are appointed under the purview of the Sectoral Committees which in turn are appointed by the Council. The Sectoral Committees give the final Technical approval for the Draft National Standards prior to the approval by the Council of the SLSI.

All members of the Technical and Sectoral Committees render their services in an honorary capacity. In this process the Institution endeavours to ensure adequate representation of all view points.

In the International field the Institution represents Sri Lanka in the International Organization for Standardization (ISO), and participates in such fields of standardization as are of special interest to Sri Lanka.

Printed at the Sri Lanka Standards Institution, 17, Victoria Place, Elvitigala Mawatha, Colombo 08.

SLS CERTIFICATION MARK

The Sri Lanka Standards Institution is the owner of the registered certification mark shown below. Beneath the mark, the number of the Sri Lanka Standard relevant to the product is indicated. This mark may be used only by those who have obtained permits under the SLS certification marks scheme. The presence of this mark on or in relation to a product conveys the assurance that they have been produced to comply with the requirements of the relevant Sri Lanka Standard under a well designed system of quality control inspection and testing operated by the manufacturer and supervised by the SLSI which includes surveillance inspection of the factory, testing of both factory and market samples.

Further particulars of the terms and conditions of the permit may be obtained from the Sri Lanka Standards Institution, 17, Victoria Place, Elvitigala Mawatha, Colombo 08.

