## SRI LANKA STANDARD 907 : PART 5 : 1990

UDC 669.14.018-41

SPECIFICATION FOR

2

# DIMENSIONS AND SECTIONAL PROPERTIES OF HOT ROLLED STRUCTURAL STEEL SECTIONS

PART 5 - T SECTIONS (TEES)

SRI LANKA STANDARDS INSTITUTION

# SPECIFICATION FOR DIMENSIONS AND SECTIONAL PROPERTIES OF HOT RULLED STRUCTURAL STEEL SECTIONS

PART 5 T SECTIONS (TEES)

## SLS 907 : Part 5 : 1990

(Attached AMD 220)

Gr. 6

Copyright Reserved SRI LANKA STANDARDS INSTITUTION 53, Dharmapala Mawatha, Colombo 3, Sri Lanka.

# DRAFTING COMMITTEE ON STEEL PRODUCTS

•

#### CONSTITUTION

#### CHAIRMAN

Prof. N.R. Arthenayake

## REPRESENT ING

Open University of Sri Lanka

#### MEMBERS

Mr L.S. de Alwis

Mr P.A.G. de Alwis

Mr N.N.I.R. Fernando

Mr S. Prabhakar

Mr D.K. Sarath Kumara

- Mr K. Sivananthan
- Dr S.R. Tittagala
- Mr K. Wijesinghe

National Engineering Research and Development Centre St. Anthony's Industries Group Ceylon Petroleum Corporation Colombo Dockyard (Private) Limited Ceylon Steel Corporation Government Factory University of Moratuwa Sti Lanka Ports Authority

## TECHNICAL SECRETARIAT SRI LANKA STANDARDS INSTITUTION

Sri Lanka Standards are subject to periodical revision in order to accommodate the progress made by industry. Suggestions for improvement will be recorded and brought to the notice of the Committees to which the revisions are entrusted.

This standard does not purport to include all the necessary provisions of a contract.

#### AMENDMENT No. 01 APPROVED ON 1996-10-17 TO SLS 907 : Part 5 : 1990

## SRI LANKA STANDARD SPECIFICATION FOR DIMENSIONS AND SECTIONAL PROPERTIES OF HOT ROLLED STRUCTURAL STEEL SECTIONS PART 5 - T SECTIONS (TEES)

## PAGE 1 AND 3

## Title of Standard

Delete the existing title of the standard and substitute the following:

## **'SPECIFICATION FOR HOT ROLLED STRUCTURAL STEEL SECTIONS PART 5 – T SECTIONS (TEES)''**

## PAGE 4

#### Clause 1 Scope

Delete the contents and substitute the following:

"This standard specifies the requirements for chemical composition, manufacture, finish mechanical properties, dimensions, sectional properties, marking, testing and sampling of hot-rolled structural steel T sections".

## **PAGE 10**

#### Clause 6.3.7 Tolerance on mass

Incorporate the following after this clause:

#### **"6.4 Chemical composition**

The chemical composition of hot rolled T sections shall be in accordance with 6.1 of SLS 1006 : Part 1 : 1993.

## 6.5 Manufacture

The manufacture of hot rolled T sections shall be in accordance with 6.2 of SLS 1006 : Part 1 : 1993.

## 6.6 Finish

The finish of hot rolled T sections shall be in accordance with 6.3 of SLS 1006 : Part 1 : 1993.

## **6.7 Mechanical Properties**

The mechanical properties of hot rolled T sections shall be in accordance with 6.4 of SLS 1006 : Part 1 : 1993"

## PAGE 10

## Clause 7 MARKING

Incorporate the following after this clause:

## **"8 METHODS OF TEST**

The methods of test of hot rolled T sections shall be in accordance with 8 of **SLS 1006 : Part 1 : 1993.** 

## 9 CERTIFICATE OF COMPLIANCE

The certificate of compliance of hot rolled T sections shall be in accordance with 9 of SLS 1006 : Part 1 : 1993.

## APPENDIX A

## Sampling and criteria for conformity

The sampling and criteria for conformity of hot rolled T sections shall be in accordance with Appendix A of **SLS 1006 : Part 1 : 1993.** 

-----

#### SRI LANKA STANDARD

# SPECIFICATION FOR DIMENSIONS AND SECTIONAL PROPERTIES OF HOT ROLLED STRUCTURAL STEEL SECTIONS

# PART 5 T SECTIONS (TEES)

#### FOREWORD

This Standard was authorized for adoption and publication by the Council of the Sri Lanka Standard Institution on 90-12-12, after the draft, finalized by the Drafting Committee on Steel Products had been approved by the Mechanical Engineering Divisional Committee.

After formulation of the standard SLS 874 : 1989 Steel Products, in two parts (Part 1 Classification and definitions, Part 2 Identification markings), it has become necessary to present the contents of SLS 73 : 1969 on U sections, L sections and T sections together with other sections such as I,H and special sections not covered therein.

This standard is issued in six parts to meet that necessity and it supersedes SLS 73 : 1969.

The other parts of this standard are:

Part 1 I sections

Part 2 H sections

Part 3 U sections (channels)

Part 4 L sections (equal and unequal angles)

Part 6 Special sections

All values given in this standard are in SI units.

For the purpose of deciding whether a particular requirement of this standard is complied with, the final value, observed or calculated expressing the result of a test or an analysis shall be rounded off in accordance with SLS 102. The number of significant places retained in the rounded off value shall be the same as that of the specified value in this standard.

In the preparation of this standard, assistance obtained from relevant publications of the International Organization for Standardization and the British Standards Institution is gratefully acknowledged.

1 SCOPE

This standard specifies the dimensions, tolerances and sectional properties of hot-rolled structural steel T sections.

2 REFERENCES

SLS 102 Presentation of numerical values SLS 874 Steel products Part 1 Classification and definitions Part 2 Identification markings

**3 DEFINITIONS** 

For the purposes of this standard the following definitions shall apply (see Figure 1) :

3.1 Y-Y axis : A line parallel to the axis of the web of the section and passing through the centre of gravity of the profile of the section.

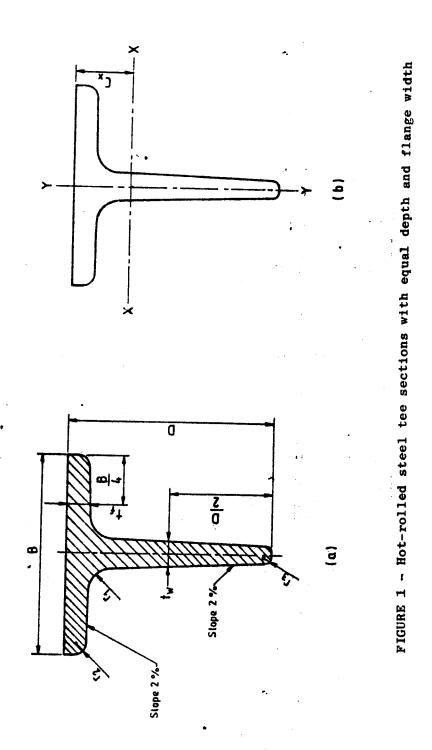
3.2 X - X axis : A line passing through the centre of gravity of the profile of the section and at right angles to the Y-Y axis.

4 SYMBOLS

n

The symbols used in this standard shall have the meaning assigned to them as given below :

D		-	Depth of section
В		-	Width of flange
m		· _	Mass per unit length
a		-	Sectional area
t <del>r</del>		-	Thickness of flange
tw			
rı			Root radius
rz		-	Toe radius
ra		-	Radius at bottom of web
I,	)		
I,	)	-	Moments of inertia
r"	)		
ry	)	-	Radii of gyration
2 <b>ж</b>	)		
Zy	)	-	Moduli of section
δ, Δ		-	Tolerances



ł

	Area of :									Location		Sectiona	ectional properties about axes	ties abo	ut axes	
	section	Hass			-	Di <b>se</b> nsions	75			of centre		X - X			Y - Y	
Designation											Hom.	Nod. of	of:Rad. of: ! By. !	Hon.	Mod. of Rad. of Sec. 1 Gy.	Rad.o
**	<b>.</b>				÷	Ť.	3	F <sub>2</sub>	<b>.</b>	сл ж	I <sub>x</sub>	l <sub>x</sub>	, -   		1,	-
80 20		kg/a	=	B	=	8		=		8	6	-	8			s
(1)	(2)	G	3	9	3	3	8	(9)	(10)	8	(12)	(13)	(H)	ĵ <u>5</u>	(16)	3
20 x 20 1	1.12 :	0.88	13	13	<u>س</u>		-	5	-	0.53		0 37		3	3	<u>ا</u>
25 × 25	1.64 !	1.29 !	23	23	3.5	3.5	بت ت		<u> </u>	0.73	0.87	0 1 0	0.73 1	1 PT V	0.20	
30 x 30	2.26		<b>30</b> :	30 :	<del>م</del> .	•	-	~	<b>**</b>	0.85	1.72	0.83	0_87	0.97	) , C	
			: ::	:	4.5	4.5	4.5		<b></b>	0.99	3.10 :	1.23	1.04		0.90	
~	4.67		10		n		ាបា ា	4 NJ 61	• ••••	1.12	5.28 1	1.84	1.19 ;	2.58	1.29	.6.83
50 × 50 ¦	5.66 :	4.44	5.	5 3		r .		ມ ເ		1.26	8.13	2.51	1.32	4.01	1.78	0.93
	7.94	6.23	60	60	-J e 	~J 6	~ 0	л с л л	י י י	1.37		- 36 - 36	1.46	5.06 ;	2.42	1.03
70 × 70 ;	10.6 ;	8.32 -	70 I	70 :	œ	œ ·	<b>co</b> ·		·	1.00			1.73	12.2 :	4.07	
	11.6	9.08 :	75	75 :	<b>60</b>	89	æ	+ 	r.)	2	50.5	11 7 1	3 30 - 	1 1 20	5.32	1.44
00 x 00 ;	13.6	10.7	80	80	<b>•</b>	• •	9	4.5 :		2.22	73.7	12.8	2.33	17_0 :	9.75	1 10.
<b>3</b>	ין ביי ביין ביי	10,4	• •••	90	10	10	10	сл 	ю. СП	2,48	115 ]	18.2		58.5	13.0	1 25
,	- 7 DC					; =		5.5	دما	2.74	179 :	24.6		98.3	17.7	2.05
×			140 -	120 -		ñ 2	i 2	5	ين 	3.28 1	366 :	42.0 1	3.51 178		29.7	2,45
120 x 129 ; 149 x 149 ;	34.4		-				,	л -	*							-

5 DESIGNATION

Steel T sections shall be designated by the letter T followed by depth of section and width of flange as follows.

T DxB

Eromple :

T 20 x 20 (see Table 1)

6 REQUIREMENTS

6.1 Dimensions and sectional properties

The dimensions and sectional properties shall be as given in Table 1.

6.2 Mass

The mass per metre values shall be as given in Table 1.

6.3 Tolerance

**5.3.1** Tolerance on depth (  $\delta_n$  )

The tolerance on depth shall be as given in Table 2.

TABLE 2 - Tolerance on depth

Depth (D) Tolerance on depth  $(\delta_0)$ Over Up to and Upper Lower including limit limit (1)(2) (3) (4) -1.5 +2.0 60 60 100 -1.5 +2.5 100 -2.0 +3.0 -

Dimensions in millimetres

6.3.2 Tolerance on width of flange (  $\delta_B$  ) The tolerance on flange width shall be as given in Table 3. TABLE 3 - Tolerance on width of flange

Dimensions in millimetres

1 1 1	Width (B)	Tolerance on width
Over	Up to and	
(1)	including   (2)	(δ <sub>B</sub> ) (3)
-	100	<u>+2</u>
100	-	<u>+</u> 2%

**6.3.3** Tolerance on length ( $\delta_1$ )

Sections ordered as 'specified' or as 'exact' lengths shall be supplied as follows:

a) 'Specified lengths' When a section is to be cut to a specified length, it shall be cut to within  $\pm 25$  mm of that length. When a minimum length is specified, it shall be cut to within  $\pm 50$ , -0mm of that minimum length.

b) 'Exact length' When a section is to be cut to an 'exact' length, it shall be cold sawn to within ± 3.2 mm of that length.

6.3.4 Tolerance on squareness of flange (  $\delta_{sq}$  )

The flange shall be perpendicular to the web within a tolerance of one degree  $(1^{\circ})$ .

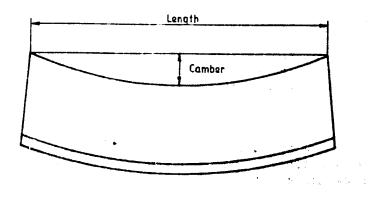
6.3.5 Camber

Camber measured as shown in Figure 2 shall not exceed 0.20 per cent of the total length.

ł

í

· · · •



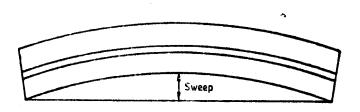


FIGURE 2 - Measurement of camber and sweep

.

6.3.6 Sweep

Sweep measured as shown in Figure 2 shall not exceed 0.20 per cent of the total length.

NOTE

Due to the greater flexibility of tees in comparison to columns about the Y-Y axis, sweep tolerance if necessary are subject to negotiation at the time of enquiry and order.

6.2.7 Tolerance on mass (  $\delta_m$  )

The tolerance on mass shall be  $\pm$  2.5 per cent of the mass in the case of thicknesses of over 3 mm and  $\pm$  5 per cent in the case of sections of thickness of 3 mm.

7 MARKING

Markings of T-sections shall conform to SLS 874: Part 2.

and a state of the state of the

Amendment No. 1 approved on 1996-10-17 to SLS 907 : Part 5 : 1990

Sri Lanka Standard SPECIFICATION FOR DIMENSIONS AND SECTIONAL PROPERTIES OF HOT ROLLED STRUCTURAL STEEL SECTIONS PART 5 - T SECTIONS (TEES)

PAGE 1 AND 3

#### Title of Standard

Delete the exsisting title of the standard and substitute the following:

"SPECIFICATION FOR HOT ROLLED STRUCTURAL STEEL SECTIONS PART 5 - T SECTIONS (TEES)"

#### PAGE 4

Clause 1 Scope

Delete the contents and subsititute the following:

"This standard specifies the requirements for chemical composition, manufacture, finish, mechanical properties, dimensions, sectional properties, marking, testing and sampling of hot-rolled structural steel T sections".

#### **PAGE 10**

Clause 6.3.7 Tolerance on mass

Incorporate the following after this clause:

## "6.4 Chemical composition

The chemical composition of hot rolled T sections shall be in accordance with 6.1 of SLS 1006 : Part 1 : 1993.

ł

AMD : 220

#### 6.5 Manufacture

The manufacture of hot rolled T sections shall be in accordance with 6.2 of SLS 1006 : Part 1 : 1993.

#### 6.6 Finish

The finish of hot rolled T sections shall be in accordance with 6.3 of SLS 1006 : Part 1 : 1993.

#### 6.7 Mechanical Properties

The mechanical properties of hot rolled T sections shall be in accordance with 6.4 of SLS 1006 : Part 1 : 1993".

#### **PAGE 10**

#### Clause 7 MARKING

Incorporate the following after this clause:

#### **"8 METHODS OF TEST**

The methods of test of hot rolled T sections shall be in accordance with 8 of SLS 1006: Part 1: 1993.

#### **9 CERTIFICATE OF COMPLIANCE**

The certificate of compliance of hot rolled T sections shall be in accordance with 9 of SLS 1006 : Part 1 : 1993.

#### APPENDIX A

#### Sampling and criteria for conformity

The sampling and criteria for conformity of hot rolled T sections shall be in accordance with Appendix A of SLS 1006 : Part 1 : 1993".

#### SRI LANKA STANDARDS INSTITUTION

The Sri Lanka Standards Institution (SLSI) is the National Standards Organization of Sri Lanka established under the Sri Lanka Standards Institution Act No. 6 of 1984 which repealed and replaced the Bureau of Ceylon Standards Act No. 38 of 1964. The Institution functions under the Ministry of Science & Technology.

The principal objects of the Institution as set out in the Act are to prepare standards and promote their adoption, to provide facilities for examination and testing of products, to operate a Certification Marks Scheme, to certify the quality of products meant for local consumption or exports and to promote standardization and quality control by educational, consultancy and research activity.

The Institution is financed by Government grants, and by the income from the sale of its publications and other services offered for Industry and Business Sector. Financial and administrative control is vested in a Council appointed in accordance with the provisions of the Act.

The development and formulation of National Standards is carried out by Technical Experts and representatives of other interest groups, assisted by the permanent officers of the Institution. These Technical Committees are appointed under the purview of the Sectoral Committees which in turn are appointed by the Council. The Sectoral Committees give the final Technical approval for the Draft National Standards prior to the approval by the Council of the SLSI.

All members of the Technical and Sectoral Committees render their services in an honorary capacity. In this process the Institution endeavours to ensure adequate representation of all view points.

In the International field the Institution represents Sri Lanka in the International Organization for Standardization (ISO), and participates in such fields of standardization as are of special interest to Sri Lanka.

Printed at the Sri Lanka Standards Institution, 17, Victoria Place, Elvitigala Mawatha, Colombo 08.

# SLS CERTIFICATION MARK

The Sri Lanka Standards Institution is the owner of the registered certification mark shown below. Beneath the mark, the number of the Sri Lanka Standard relevant to the product is indicated. This mark may be used only by those who have obtained permits under the SLS certification marks scheme. The presence of this mark on or in relation to a product conveys the assurance that they have been produced to comply with the requirements of the relevant Sri Lanka Standard under a well designed system of quality control inspection and testing operated by the manufacturer and supervised by the SLSI which includes surveillance inspection of the factory, testing of both factory and market samples.

Further particulars of the terms and conditions of the permit may be obtained from the Sri Lanka Standards Institution, 17, Victoria Place, Elvitigala Mawatha, Colombo 08.

Printed at SLSI (Printing Unit)